





The **Jade 700** is a stable wet double-belt grinder for deburring and pre-grinding of samples or other materials. It is possible to use belts with 2 different grain sizes simultaneously.











EASY BELT EXCHANGE

Both shroud covers are made of stainless steel and are simply opened backwards. This allows free access to the individual belts. Rotate the front tension wheel to loosen the belt which can then be removed from the side. Similarly, by rotating the adjustment wheel, the new belt can be centred onto the middle of the working surface.

DRIVE

A powerful motor drives both belts at the same time. The rubber-coated drive wheels, which are fitted with a special tread, prevent the belt from slipping.

WATER-COOLING

A water film is created over the whole width of the front end of the belt. Waste material generated is carried to the back with the water and both are drained-off into the machine. Drain-offs are separated, one to the left, one to the right.

INDUSTRIAL STANDARD

All components used by us, as well as the constructive design correspond to the normal device requirements for industry in Germany and the EC Safety Regulations. The units are finished in service-friendly modular construction.







JADE 700

Order No.: M6000010

- » Two grinding belts
- » Water cooling
- » Manual belt centering
- » Aluminium design, powder coated
- » SS cover

POWER SUPPLY (select equipment)

Equipment 1

400 V /50 Hz (3 Phase)

Order No.: A6000001

Equipment 2

480 V / 60 Hz (3 Phase)

Order No.: A6000002

Equipment 3

220 V / 60 Hz (3 Phase)

Order No.: A6000003

ACCESSORIES

SETTLING TANK



- » 2-chamber-compartment, 45 Ltr.
- » Aluminium design, powder coated
- » Overflow and opening sieve

For System lab (Insertion mechanism)

Order No.: A5800029



Mobile

Order No.: A5800051

SYSTEM LAB CABINET



Order No.: M5800042

- » System Lab assembly
- » WxHxD

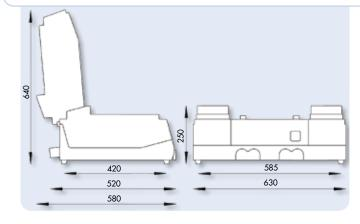
880x815x800 mm

CONNECTION SET

Order No.: Z5600008

- » 1 drain tube Ø 40 mm; 1,5 m
- » 1 pressure tube R ½"; 2 m

SPECIFICATIONS



Motor	0,9 kW
Belt speed	7 m/sek.
Grinding belts	100 x 920 mm
	100 x 915 mm
Water connection	1 x R ½"
drain	right and left, Ø 40 mm
Water valve	right and left
Approx. WxHxD	630 x 250 x 520 mm
Weight	55 kg